PTK2 (Ab-576/577) Antibody



PACO23017

Reactivity:

Product Information

Size: Protein Background:

100ul Non-receptor protein-tyrosine kinase implicated in signaling pathways involved in cell

motility, proliferation and apoptosis. Activated by tyrosine-phosphorylation in response to either integrin clustering induced by cell adhesion or antibody cross-linking, or via G-

Human, Mouse, Rat protein coupled receptor (GPCR) occupancy by ligands such as bombesin or

lysophosphatidic acid, or via LDL receptor occupancy. Plays a potential role in

Source: oncogenic transformations resulting in increased kinase activity.

Rabbit Gene ID:

Isotype: PTK2

lgG Uniprot

Applications: Q05397

ELISA, WB, IHC Synonyms:

Recommended dilutions: FADK 1; FAK1; PTK2

ELISA:1:2000-1:10000, WB:1:500-1:1000,

IHC:1:50-1:200

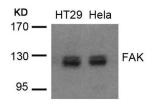
Immunogen:

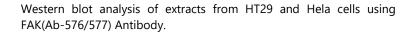
Peptide sequence around aa.574~578/575~579 (T-Y-Y-K-A) derived from Human FAK.

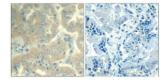
Storage:

Supplied at 1.0mg/mL in phosphate buffered saline (without Mg2+ and Ca2+), pH 7.4, 150mM NaCl, 0.02% sodium azide and 50% glycerol.

Product Images







Immunohistochemical analysis of paraffin-embedded human lung carcinoma tissue using FAK(Ab-576/577) Antibody(left) or the same antibody preincubated with blocking peptide(right).