HIPK4 Antibody



PACO23758

Reactivity:

Product Information

Size: Protein Background:

100ul Protein kinase that phosphorylates human TP53 at Ser-9, and thus induces TP53

repression of BIRC5 promoter By similarity. May act as a corepressor of transcription

factors Potential.

Human, Mouse, Rat Gene ID:

Source: HIPK4

Rabbit **Uniprot**

Isotype: Q8NE63

lgG Synonyms:

Applications: Homeodomain-interacting protein kinase 4; EC 2.7.11.1; HIPK4;

ELISA, WB, IHC, IF Immunogen:

Recommended dilutions: Synthesized peptide derived from internal of human HIPK4.

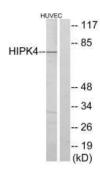
ELISA:1:2000-1:10000, WB:1:500-1:3000, IHC:1:50-1:100, IF:1:100-1:500

Storage:

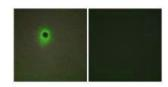
Rabbit IgG in phosphate buffered saline (without Mg2+ and Ca2+), pH 7.4, 150mM

NaCl, 0.02% sodium azide and 50% glycerol.

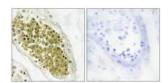
Product Images



Western blot analysis of extracts from HUVEC cells, using HIPK4 antibody.



Immunofluorescence analysis of A549 cells, using HIPK4 antibody.



Immunohistochemistry analysis of paraffin-embedded human testis tissue using HIPK4 antibody.